

4 May 2024

Copyright © 2024 Gas Strategies Group Ltd. All rights reserved. No part of this publication may be reproduced, distributed, or transmitted in any form or by any means, including photocopying, recording, or other electronic or mechanical methods, without the prior written permission of the publisher. If you would like to distribute this content please contact the Editorial team at Gas Strategies.



## Contents

Pricewatch | 17 Dec 2020 | Gas Matters Today Publication date: 17 December 2020

#### **Gas Strategies Group**

10 Saint Bride Street London UK EC4A 4AD

ISSN: 0964-8496

T: +44(0) 20 7332 9900 W: www.gasstrategies.com Twitter @GasStrategies



### **Editorials**

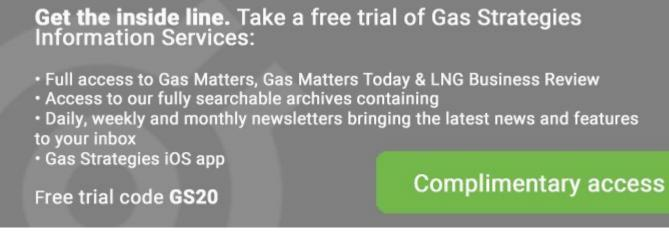
+44(0) 20 7332 9957 editor@gasstrategies.com

### Subscriptions

+44(0) 20 7332 9976 subscriptions@gasstrategies.com



## Pricewatch | 17 Dec 2020 | Gas Matters Today



[1]

Crude prices continued to climb on Wednesday, with Brent settling in the USD 51/barrel range for the first time since early March. WTI made it three consecutive days of gains after closing 0.4% higher to hit USD 47.82/barrel.

Gas, coal and the European carbon price failed to match crude, with all returning to the red.

The European carbon price fell by 1.2% to close at EUR 31.63/tonne after hitting an all-time high on Tuesday. European gas futures also crashed, with month-ahead UK NBP and Dutch TTF falling by 4.4% and 4.8% to close at the equivalent of USD 6.37/MMBtu and USD 5.85/MMBtu, respectively. On the other side of the Atlantic, US gas benchmark Henry Hub recorded a marginal loss of 0.2%.

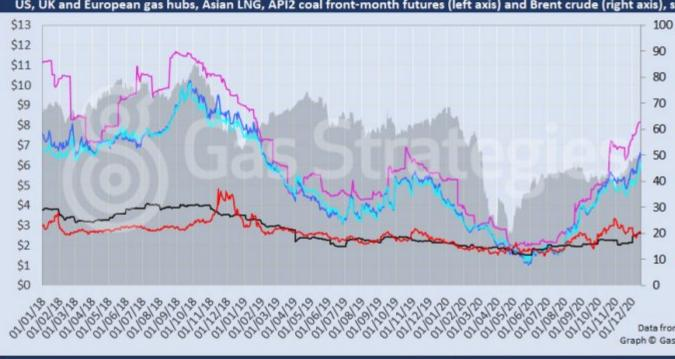
Front-month futures and indexes at last close with day-on-day changes (click to enlarge):

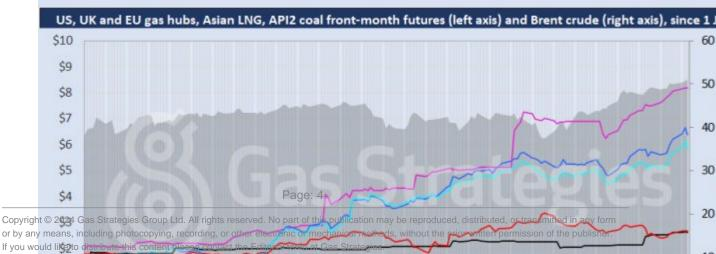
Copyright © 2024 Gas Strategies Group Ltd. All rights reserved. No part of this publication may be reproduced, distributed, or transmitted in any form or by any means, including photocopying, recording, or other electronic or mechanical methods, without the prior written permission of the publisher. If you would like to distribute this content please contact the Editorial team at Gas Strategies.

Page: 3

# Gas Strategies

Front-month futures/index	16/12/2020	15/12/2020	Daily +/- (\$)	Dail
Henry Hub (\$/MMBtu)	2.68	2.68	0.00	
NBP (\$/MMBtu)	6.37	6.67	-0.30	
NBP (£p/th)	47.21	49.55	-2.34	
Henry Hub-NBP spread	3.70	3.99	-0.29	
TTF (\$/MMBtu)	5.85	6.14	-0.29	
TTF (€/MWh)	16.38	17.23	-0.84	
Henry Hub-TTF spread	3.17	3.46	-0.29	
JKM (\$/MMBtu)	8.17	8.17	0.00	-
TTF-JKM spread	2.33	2.04	0.29	
Henry Hub-JKM spread	5.50	5.49	0.01	
Brent (\$/barrel)	51.08	50.76	0.32	
WTI (\$/barrel)	47.82	47.62	0.20	
Brent-WTI spread (\$/barrel)	3.26	3.14	0.12	
API2 Coal (\$/tonne)	65.75	66.10	-0.35	
API2 Coal (\$/MMBtu)	2.63	2.64	-0.01	
EU CO <sub>2</sub> emissions allowances (€/tonne)	31.63	32.02	-0.39	





\$1

10



[2]

Time references based on London GMT. Brent, WTI, NBP, TTF and EU CO2 data from ICE. Henry Hub, JKM and API2 data from CME. Prices in USD/MMBtu based on exchange rates at last market close. All monetary values rounded to nearest whole cent/penny. Text and graphic copyright © Gas Strategies, all rights reserved.

Copyright © 2024 Gas Strategies Group Ltd. All rights reserved. No part of this publication may be reproduced, distributed, or transmitted in any form or by any means, including photocopying, recording, or other electronic or mechanical methods, without the prior written permission of the publisher. If you would like to distribute this content please contact the Editorial team at Gas Strategies.

Page: 5





Consulting

+44 (0) 20 7332 9900 consult@gasstrategies.com



Alphatania Training

+44 (0) 20 7332 9910 training@gasstrategies.com



**Information Services** 

+44 (0) 20 7332 9976 subscriptions@gasstrategies.com

Copyright © 2024 Gas StrategiesGroup Ltd. Gas Strategies Group Limited is a company registered in England and Wales under company number 2225820. Gas Strategies is the trading name of Gas Strategies Group Limited. Registered company address: 10 St Bride Street, London, EC4A 4AD