

17 May 2024

Copyright © 2024 Gas Strategies Group Ltd. All rights reserved. No part of this publication may be reproduced, distributed, or transmitted in any form or by any means, including photocopying, recording, or other electronic or mechanical methods, without the prior written permission of the publisher. If you would like to distribute this content please contact the Editorial team at Gas Strategies.



Contents

Pricewatch | 19 Mar 2021 | Gas Matters Today Publication date: 19 March 2021

Gas Strategies Group

10 Saint Bride Street London UK EC4A 4AD

ISSN: 0964-8496

T: +44(0) 20 7332 9900 W: www.gasstrategies.com Twitter @GasStrategies



Editorials

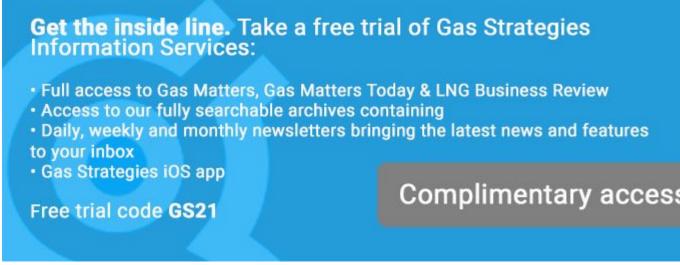
+44(0) 20 7332 9957 editor@gasstrategies.com

Subscriptions

+44(0) 20 7332 9976 subscriptions@gasstrategies.com



Pricewatch | 19 Mar 2021 | Gas Matters Today



[1]

Oil prices recorded their biggest one-day slump in six months on Thursday amid bearish news on demand in major consuming regions.

Brent and WTI futures fell for a fifth straight day on Thursday, with both falling by ~7% - marking their largest one-day drop since September 2020. The front-month Brent contract settled in the USD 63/barrel range, with WTI closing at USD 60/barrel.

Bearish news on demand is gathering pace, with rising Covid-19 cases and subsequent lockdowns in Europe leading the charge. On Thursday, France announced new lockdown measures for the Paris region. Earlier in the week Italy placed half of the country's regions into lockdown in a bid to stop rising Covid-19 cases.

Several European nations have also stopped administering the Oxford-AstraZeneca vaccine, with the UK this week also warning that it is expecting a "significant reduction in the weekly supply" of vaccines in April due to delay in a shipment of the Oxford-AstraZeneca jabs from India. The UK government has played down the delay and said it will not affect people getting a second dose of Covid-19 vaccines and it will not impact England's timeline to end lockdown in June.

Copyright © 2024 Gas Strategies Group Ltd. All rights reserved. No part of this publication may be reproduced, distributed, or transmitted in any form or by any means, including photocopying, recording, or other electronic or mechanical methods, without the prior written permission of the publisher. If you would like to distribute this content please contact the Editorial team at Gas Strategies.

Page: 3



Concerns over demand in China – the world's largest crude consumer – also weighed on prices on Thursday with Beijing reportedly looking to crackdown on imports of heavy emissions fuels, according to the Financial Times.

European gas prices fell into the red on Thursday. The front-month UK NBP contract fell by 1.2% and the month-ahead Dutch TTF contract fell by 1% with both markers settling at the equivalent of USD ~6.2/MMBtu.

CME's JKM futures contract rolled over to April, with the price up 8% compared to the final day of the March-date contract. JKM now holds a USD 0.36/MMBtu premium over TTF and USD 0.37/MMBtu premium over NBP, with the European markers having traded higher than the Asian LNG marker over the last six days.

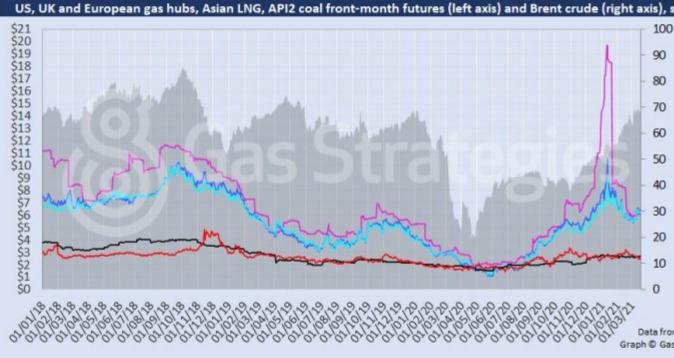
In the US, gas benchmark Henry Hub continued to slide, with the marker falling by 1.9% to close at USD 2.48/MMBtu.

The European carbon price fell from a record high but remained in the EUR 42/tonne range after slumping by 1.4% on Thursday.

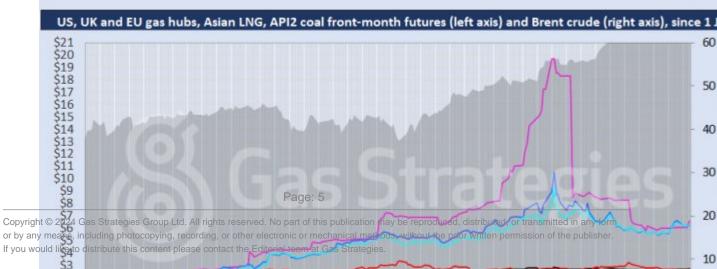
Front-month futures and indexes at last close with day-on-day changes (click to enlarge):



Front-month futures/index	18/03/2021	17/03/2021	Daily +/- (\$)	Daily
Henry Hub (\$/MMBtu)	2.48	2.53	-0.05	
NBP (\$/MMBtu)	6.20	6.27	-0.07	
NBP (£p/th)	44.51	45.17	-0.66	
Henry Hub-NBP spread	3.72	3.75	-0.03	
TTF (\$/MMBtu)	6.21	6.27	-0.06	
TTF (€/MWh)	17.76	17.97	-0.21	
Henry Hub-TTF spread	3.73	3.74	-0.02	
JKM (\$/MMBtu)	6.57	6.08	0.49	-1
TTF-JKM spread	0.35	-0.19	0.55	
Henry Hub-JKM spread	4.08	3,55	0.54	
Brent (\$/barrel)	63.28	68.00	-4.72	
WTI (\$/barrel)	60.00	64.60	-4.60	
Brent-WTI spread (\$/barrel)	3.28	3.40	-0.12	1
API2 Coal (\$/tonne)	68.10	67.55	0.55	2
API2 Coal (\$/MMBtu)	2.72	2.70	0.02	
EU CO₂ emissions allowances (€/tonne)	42.28	42.86	-0.58	



Graph C Gas





[2]

Time references based on London GMT. Brent, WTI, NBP, TTF and EU CO2 data from ICE. Henry Hub, JKM and API2 data from CME. Prices in USD/MMBtu based on exchange rates at last market close. All monetary values rounded to nearest whole cent/penny. Text and graphic copyright © Gas Strategies, all rights

Copyright © 2024 Gas Strategies Group Ltd. All rights reserved. No part of this publication may be reproduced, distributed, or transmitted in any form or by any means, including photocopying, recording, or other electronic or mechanical methods, without the prior written permission of the publisher. If you would like to distribute this content please contact the Editorial team at Gas Strategies.

Page: 6





Consulting

+44 (0) 20 7332 9900 consult@gasstrategies.com



Alphatania Training

+44 (0) 20 7332 9910 training@gasstrategies.com



Information Services

+44 (0) 20 7332 9976 subscriptions@gasstrategies.com

Copyright © 2024 Gas StrategiesGroup Ltd. Gas Strategies Group Limited is a company registered in England and Wales under company number 2225820. Gas Strategies is the trading name of Gas Strategies Group Limited. Registered company address: 10 St Bride Street, London, EC4A 4AD