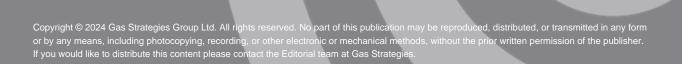


25 April 2024





Contents

Pricewatch | 14 Jul 2021 | Gas Matters Today Publication date: 14 July 2021

Gas Strategies Group

10 Saint Bride Street London UK EC4A 4AD

ISSN: 0964-8496

T: +44(0) 20 7332 9900 W: www.gasstrategies.com Twitter @GasStrategies



Editorials

+44(0) 20 7332 9957 editor@gasstrategies.com

Subscriptions

+44(0) 20 7332 9976 subscriptions@gasstrategies.com



Pricewatch | 14 Jul 2021 | Gas Matters Today

Get the inside line. Take a free trial of Gas Strategies Information Services:

- Full access to Gas Matters, Gas Matters Today & LNG Business Review
- Access to our fully searchable archives containing
- Daily, weekly and monthly newsletters bringing the latest news and features to your inbox
- Gas Strategies iOS app

Free trial code GS21

Complimentary access

[1]

European gas prices bounced back on Tuesday, lifted by a strengthening carbon price and a technical rebound after a sell off on Monday.

The month-ahead TTF and NBP contracts rose by 1.9% and 2.5% respectively on Tuesday, with the UK gas benchmark returning to the USD 12/MMBtu range.

The rally was pinned on a technical rebound following a hefty sell off on Monday, with the strengthening European carbon price also offering support. The July-dated carbon contract rose by 2.2% on Tuesday to return to the EUR 52/tonne range, with the contract rallying ahead of the EU releasing its climate reform plans on Wednesday.

Whilst gas prices in Europe strengthened, prices in Asia and the US fell. Asian LNG marker JKM recorded a minor loss to settle at 12.97/MMBtu. In the US, Henry Hub remained in the USD 3.7/MMBtu range despite a 1.4% loss.

As for coal, prices in Europe soared on Tuesday amid a tight supply outlook, with the API2 coal contract closing 3.5% higher at USD 131.5/tonne. Civil unrest in South Arica has hit coal exports to the global market, with exports from Indonesia disrupted due to rising Covid-19 cases in the country's coal mining regions.

Brent and WTI both bounced back on Tuesday, recording gains of over 1.5% after the International Energy Agency (IEA) warned of the prospect of a tighter supply outlook going forward following OPEC



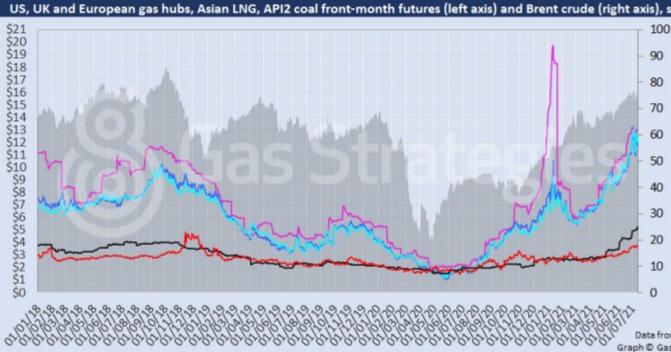
and its allies failing to reach an agreement earlier this month regarding increasing production further starting in August.

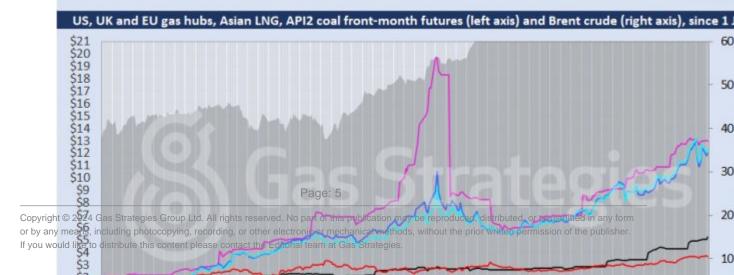
The front-month Brent contract bounced back to settle in the 76/barrel range, with the US benchmark returning to the 75/barrel range.

Front-month futures and indexes at last close with day-on-day changes (click to enlarge):



Front-month futures/index	13/07/2021	12/07/2021	Daily +/- (\$)	Dail
Henry Hub (\$/MMBtu)	3.70	3.75	-0.05	
NBP (\$/MMBtu)	12.06	11.76	0.30	
NBP (£p/th)	87.09	84.73	2.36	
Henry Hub-NBP spread	8.36	8.01	0.35	
TTF (\$/MMBtu)	12.28	12.04	0.23	
πF (€/MWh)	35.46	34.65	0.81	
Henry Hub-TTF spread	8.58	8.29	0.29	
JKM (\$/MMBtu)	12.97	13.01	-0.04	
TTF-JKM spread	0.69	0.97	-0.27	
Henry Hub-JKM spread	9.27	9.26	0.01	
Brent (\$/barrel)	76.49	75.16	1.33	
WTI (\$/barrel)	75.25	74.10	1.15	
Brent-WTI spread (\$/barrel)	1.24	1.06	0.18	
API2 Coal (\$/tonne)	131.50	127.00	4.50	
API2 Coal (\$/MMBtu)	5.26	5.08	0.18	
EU CO₂ emissions allowances (€/tonne)	52.76	51.62	1.14	
THE RESERVE AND THE PERSON NAMED IN COLUMN TWO IS NOT THE PERSON NAMED IN COLUMN TWO IS N	- 120 E	10 To	1777	







[2]

Time references based on London GMT. Brent, WTI, NBP, TTF and EU CO2 data from ICE. Henry Hub, JKM and API2 data from CME. Prices in USD/MMBtu based on exchange rates at last market close. All monetary values rounded to nearest whole cent/penny. Text and graphic copyright © Gas Strategies, all rights







+44 (0) 20 7332 9900 consult@gasstrategies.com



Alphatania Training

+44 (0) 20 7332 9910 training@gasstrategies.com



Information Services

+44 (0) 20 7332 9976 subscriptions@gasstrategies.com