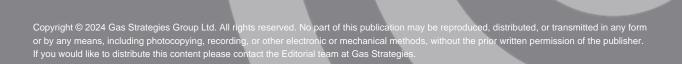


25 April 2024





Contents

Pricewatch | 14 Sep 2022 | Gas Matters Today Publication date: 14 September 2022

Gas Strategies Group

10 Saint Bride Street London UK EC4A 4AD

ISSN: 0964-8496

T: +44(0) 20 7332 9900 W: www.gasstrategies.com Twitter @GasStrategies



Editorials

+44(0) 20 7332 9957 editor@gasstrategies.com

Subscriptions

+44(0) 20 7332 9976 subscriptions@gasstrategies.com



Pricewatch | 14 Sep 2022 | Gas Matters Today

Get the inside line. Take a free trial of Gas Strategies Information Services:

- Full access to Gas Matters, Gas Matters Today & LNG Business Review
- Access to our fully searchable archives containing
- Daily, weekly and monthly newsletters bringing the latest news and features to your inbox
- Gas Strategies iOS app

Free trial code GS22

Complimentary acces

[1]

European gas prices returned to growth on Tuesday, as the European Commission delayed the announcement of the energy market intervention measures by one day.

However, announcements from yesterday have shed a light on which measures the EU is willing to take to alleviate the effects of high energy prices.

The proposals may cover areas including windfall taxes from oil and gas companies, revenue caps on low–cost producers of electricity, coordinated power demand reduction during peak hours and measures to boost liquidity for energy companies exposed to rising costs of collaterals.

The UK gas price market NBP saw a 3.6% rise to USD 42.11/MMBtu, while the Dutch benchmark TTF increased by a more modest 2.9% to USD 58.21/MMBtu.

The Japan-Korea LNG marker JKM remined stable for the second day in a row on Tuesday, at USD 53.04/MMBtu.

Meanwhile, a possible strike by the US railroad union that could threaten the country's coal supplies to power plants, and force generators to burn more gas to produce electricity, has pushed gas prices in the US.



Front-month Henry Hub futures rose 0.4% on Tuesday, to settle at USD 8.28/MMBtu, their highest close since before Labour Day on 6 September.

The EU CO2 emissions allowance price slipped to just under EUR 70/tonne, to EUR 69.75/tonne (USD 69.85/tonne).

In oil, prices ended nearly 1% lower on Tuesday, reversing earlier gains on US consumer prices that hiked in August, incentivising the US Federal Reserve to deliver another interest rate hike next week.

Brent crude for November delivery settled 0.9% lower at USD 93.17/barrel , while WTI October crude futures closed down 0.5%, at USD 87.31/barrel.

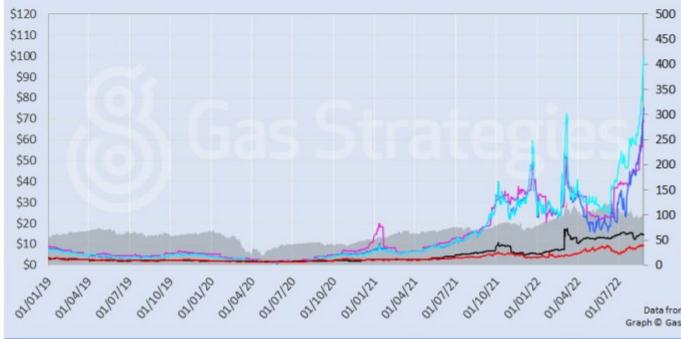
Renewed Covid-19 curbs in China also weighed on crude prices.


Front-month futures and indexes at last close with day-on-day changes (click to enlarge):



| Front-month futures/index | 13/09/2022 | 12/09/2022 | Daily +/- (\$) | Dail |
|---|------------|------------|----------------|------|
| Henry Hub (\$/MMBtu) | 8.28 | 8.25 | 0.04 | |
| NBP (\$/MMBtu) | 42.11 | 40.65 | 1.46 | |
| NBP (£p/th) | 365.25 | 347.56 | 17.69 | |
| Henry Hub-NBP spread | 33.82 | 32.40 | 1.43 | |
| TTF (\$/MMBtu) | 58.21 | 56.55 | 1.67 | |
| ΠF (€/MWh) | 198.61 | 190.59 | 8.02 | |
| Henry Hub-TTF spread | 49.93 | 48.30 | 1.63 | |
| JKM (\$/MMBtu) | 53.04 | 53.13 | -0.09 | |
| TTF-JKM spread | -5.18 | -3.42 | -1.76 | |
| Henry Hub-JKIM spread | 44.75 | 44.88 | -0.13 | |
| Brent (\$/barrel) | 93.17 | 94.00 | -0.83 | |
| WTI (\$/barrel) | 87.31 | 87.78 | -0.47 | |
| Brent-WTI spread (\$/barrel) | 5.86 | 6.22 | -0.36 | |
| API2 Coal (\$/tonne) | 336.00 | 329.00 | 7.00 | |
| API2 Coal (\$/MMBtu) | 13.44 | 13.16 | 0.28 | |
| EU CO₂ emissions allowances (€/tonne) | 69.75 | 71.44 | -1.69 | |
| 110 111 1 1 1 1 1 1 1 1 1 1 1 1 1 1 1 1 | | 16. 06 | 10 | |

US, UK and European gas hubs, Asian LNG, API2 coal front-month futures (left axis) and Brent crude (right axis), s







Copyright © 2024 Gas Strategies Group Ltd. All rights reserved. No part of this publication may be reproduced, distributed, or transmitted in any form or by any meass, including photocopying, recording, or other electronic or mechanical methods, without the prior written permission of the publisher. If you would like to distribute this content please contact the Editorial team at Gas Strategies.



[2]

Time references based on London GMT. Brent, WTI, NBP, TTF and EU CO2 data from ICE. Henry Hub, JKM and API2 data from CME. Prices in USD/MMBtu based on exchange rates at last market close. All monetary values rounded to nearest whole cent/penny. Text and graphic copyright © Gas Strategies, all rights







+44 (0) 20 7332 9900 consult@gasstrategies.com



Alphatania Training

+44 (0) 20 7332 9910 training@gasstrategies.com



Information Services

+44 (0) 20 7332 9976 subscriptions@gasstrategies.com